

ECPGR Activity Grant Scheme – First Call, 2014

Final Activity Report

Genetic diversity of *Patellifolia* species (GeDiPa)

9 February 2015 – 31 December 2016

L. Frese, L. Bülow, S. Castro, M. C. Duarte, J. M. Iriondo, U. Lohwasser, J. Loureiro, N. Maxted, M. Nachtigall, H. Nobrega, M. Â. A. Pinheiro de Carvalho, A. Santos Guerra, M. M. Romeiras, M. L. Rubio, E. Rey

Final Activity Report



From left to right. The first four pictures show morphological variation within a *P. procumbens* occurrence growing on a site in northern Tenerife. The fifth picture was taken in La Palma and shows *P. patellaris*. © L. Frese, JKI.

Final Activity Report

CONTENTS

INTRODUCTION	1
Арргоасн	1
Project workshop	
Gap analysis	
Sampling	
Development of SSR markers	
Diversity analysis	
Genetic markers	
Cytological analysis	5
RESULTS	6
Taxonomic standards	
Gap analysis and collection to close gaps	
Sampling	
Development of SSR markers	
Diversity analysis	
Genetic diversity	9
Cytological diversity	
RECOMMENDATIONS	
FINAL CONCLUSIONS	
BIBLIOGRAPHY	
ACKNOWLEDGEMENTS	
ANNEXES	
Annex 1. Gap analysis and recommendation of MAAs	
1a. P. procumbens	
1b. <i>P. webbiana</i>	
1c. P. patellaris	
Annex 2. List of MAA candidates	
Annex 3. Overview on collected leaf and seed samples	

Final Activity Report

INTRODUCTION

Although the genus *Patellifolia* (syn. *Beta* section *Procumbentes*) consists of only three recognized species (Scott et al. 1977), several taxonomic problems still need to be solved. Wagner et al. (1989) doubted that *Patellifolia webbiana* (Moq.) A. J. Scott, Ford-Lloyd & J. T. Williams and *Patellifolia procumbens* (Smith) A. J. Scott, Ford-Lloyd & J. T. Williams are distinct diploid species. Thulin et al. (2010) proposed to treat all variants within the genus as a single variable species, called *Patellifolia procumbens*. *Patellifolia patellaris* (Moq.) A. J. Scott, Ford-Lloyd & J. T. Williams was considered a tetraploid species and thus readily distinguishable from the diploid species until the detection of triploid forms within a *P. patellaris* locality. A survey of herbarium specimens carried out at a later stage of the GeDiPa project underpinned the need for investigations into the variation patterns of the species and the need for a reliable taxonomic key to the species. A sound classification of collected material is at the core of any genebank quality management system as stipulated by the AEGIS Quality System (AQUAS). Therefore, this action aims at a better understanding of the genetic diversity within the genus *Patellifolia* and at the establishment of taxonomic standard accessions to facilitate the classification of genebank accessions.

As *Patellifolia* species are very difficult to use for the genetic enhancement of cultivated beets, this action also aims to establish a small but representative set of the Most Appropriate Accessions (MAAs). For that purpose, passport data from genebank holdings were compiled and the spatial distribution of the species was reviewed to enable the identification of MAAs for AEGIS and Most Appropriate Wild Populations (MAWPs) for the settlement of genetic reserves, following the MAWP concept described by Maxted et al. (2015).

As announced in the interim report published in January 2016 (covering the period February to December 2015), this final report provides the results of the genetic diversity study undertaken in 2016.

APPROACH

Project workshop

A project workshop hosted by the Universidad Rey Juan Carlos, Madrid (Spain) took place from 16 to 18 February 2015. During the meeting, a detailed guideline for data documentation and sampling of material for genetic and cytological analysis was discussed and agreed. Examples considered typical for *P. procumbens, P. webbiana* and *P. patellaris* (Figure 1 a, b and c), were selected to facilitate the categorization of collected material.

Final Activity Report



Figure 1a. P. procumbens (Smith) A.J.Scott, Ford-Lloyd & J.T.Williams. © L. Frese, JKI (left), A. Santos Guerra (right).



Figure 1b. P. webbiana (Moq.) A.J.Scott, Ford-Lloyd & J.T.Williams. © for both photos: L. Frese, JKI.



Figure 1c. P. patellaris (Moq.) A.J.Scott, Ford-Lloyd & J.T.Williams. © for both photos: L. Frese, JKI.

Gap analysis

Information on the geographic distribution of *Patellifolia* was extracted from the literature and from the information systems. This gap analysis yielded a summary table (Annex 1, pages 17-19) with the three species (*P. procumbens*, *P. webbiana* and *P. patellaris*) and 30 geographic subunits. The potential distribution area was checked against known findings of occurrences.

Sampling

The GeDiPa partners marked out the areas where *Patellifolia* can occur and organized four field missions to collect samples. The interest was to locate the places and validate the literature data or the data documented in the information systems. Samples were collected in south-eastern Spain, Tenerife (Canary Islands), mainland Portugal and on the archipelagos of Madeira and Cape Verde. If

Final Activity Report

mature seeds were available at the time of harvesting leaf samples (for genetic and cytological analysis), these were collected to cover geographic gaps in the European *Patellifolia* holdings. At the same time, leaf samples of approximately 800 individual plants in the natural habitat were harvested and prepared for SSR marker analysis. Also fresh leaves were taken from the same plants and were sent to the Centre for Functional Ecology (Department of Life Science, University of Coimbra) for flow cytometric analysis of the ploidy level of each individual, enabling to evaluate the possibility for the occurrence of hybridization between *P. patellaris* and *P. procumbens* by the detection of triploid individuals at areas where the two species occur in close proximity.

In addition to data on individual plants and probes, passport data on populations (population identifier) and seed collections (collection number) were also recorded, and further sent to the Julius Kühn-Institut (JKI), Quedlinburg (Germany) and compiled. During the collecting mission to southeast Spain all individual plants sampled were geo-referenced.

The sampling procedure was as follows:

- For the molecular analysis, fresh leaf probes of 0.5-1 g from 20 (minimum) to 40 (maximum) individual plants were sent to the Julius Kühn-Institut, Quedlinburg (Germany).
- For the flow cytometric analysis, a branch with at least three leaves per individual was sent to S. Castro, Centre for Functional Ecology, Department of Life Science, University of Coimbra (Portugal).
- For the herbarium specimens, at least two flowering plants were sent to M.C. Duarte, Faculty of Sciences, University of Lisbon (Portugal), for later identification.
- Seed samples were sent to the national genebanks (PRT001, ESP004) and ISOPlexis Genebank (PRT102) at the University of Madeira.

Development of SSR markers

Microsatellite primers were developed to promote studies on the relationship between the three species of the genus *Patellifolia* and the patterns of genetic diversity within species. 543 MB representing 72,453 single sequences with an average size of 7499 nt of the unpublished genome assembly Papro-1.0 from the *P. procumbens* accession BGRC 35335 [renamed by the genebank of the Leibniz Institute of Plant Genetics and Crop Plant Research (IPK), Gatersleben, (Germany), as BETA 951] were screened for SSRs using SciRoKo v3.4 software (Kofler et al. 2007) and default search parameters. We were able to identify 3648 SSRs. A subset of 53 was validated using 24 individuals of *P. procumbens, TPH0604151144* from Tenerife, Punta del Hidalgo (Spain); of *P. webbiana, graisl1* from Gran Canaria, La Isleta (Spain); and of *P. patellaris, AZO2403151630* from Murcia, La Azohía, Playa de la Azohía (Spain) (Nachtigall et al. 2016).

Diversity analysis

Genetic markers

Three groups of materials have been analysed in the laboratory (Table 1). The term "study" refers to distinct data sets kept in Access databases. The results of study 3 were already published by Nachtigall et al. (2016) and are not presented here.

• Study 1 included *P. procumbens* from Tenerife and *P. webbiana* from Gran Canaria. This group of materials was designated as study 1 in a database developed to assist documentation and statistical analysis of microsatellite data. This tool was developed by Enders (2010) and improved during the GeDiPa project.

Final Activity Report

- Study 2 included *P. patellaris* from the Iberian Peninsula.
- Study 4 included *P. patellaris* from the Canary Islands, Madeira, and Cape Verde.

Study	Population identifier	Site	No. of plants analysed	Species
	TPH0604151144	TPH	24	Patellifolia procumbens
	PWGI	graisl1	24	Patellifolia webbiana
	TAL	TAL	23	Patellifolia procumbens
Study 1	ТВА	TBA	24	Patellifolia procumbens
,	TGA	TGA	24	Patellifolia procumbens
	TPC	TPC	30	Patellifolia procumbens
	TPS	TPS	23	Patellifolia procumbens
	AZO2403151630	AZO	25	Patellifolia patellaris
	BAL2104150900	BAL	40	Patellifolia patellaris
	CGO3103151000	CGO	35	Patellifolia patellaris
	CNE2303151030	CNE	40	Patellifolia patellaris
Study 2	COL2005151000	COL	13	Patellifolia patellaris
	FM-1	FM	4	Patellifolia patellaris
	MOR0903151000	MOR	20	Patellifolia patellaris
	PCA3003151000	PCA	28	Patellifolia patellaris
	PS-1	PS	28	Patellifolia patellaris
	STE2104151800	STE	39	Patellifolia patellaris
	BG	BG	6	Patellifolia patellaris
	CL	CL	16	Patellifolia patellaris
	СТ	CT	15	Patellifolia patellaris
	FX	FX	23	, Patellifolia patellaris
	Н	Н	24	Patellifolia patellaris
	HS	HS	24	Patellifolia patellaris
	PPL	PPL	24	Patellifolia patellaris
.	PS32	PS32	16	Patellifolia patellaris
Study 4	RSJ	RSJ	14	, Patellifolia patellaris
	S	S	24	Patellifolia patellaris
	TES	TES	22	Patellifolia patellaris
	TLG	TLG	24	Patellifolia patellaris
	TLS	TLS	24	Patellifolia patellaris
	TPA	TPA	24	Patellifolia patellaris
	TPH0604151200	TPH	8	Patellifolia patellaris
	TPM	TPM	22	Patellifolia patellaris

Table 1. Population identifier and number of analysed plants per population (see also Annex 3).

The microsatellite analysis was conducted using a capillary electrophoresis GenomeLabTM GeXP Genetic Analysis System (Beckman Coulter). Fragment sizes were determined and documented within a database developed by Enders (2010). The analysis of a probe was repeated once in case of absence of the expected fragment. If the fragment remained absent, the allele was recorded as a null allele. The ALLELE procedure of SAS (version 9.3) was used to compile fragment sizes for all used markers. In case of a 1 nt deviation from a marker-specific frequent fragment size, a manual binning procedure was performed to avoid overestimation of genetic diversity (Amos et al. 2007). The binned data was used for the statistical analysis, while the raw data was archived in a separate database. The microsatellite markers used were all derived from diploid *P. procumbens*. Most of the individual plant x

Final Activity Report

marker combinations showed two fragments. Statistical procedures for diploid species were therefore employed in subsequent analyses (Nachtigall et al. 2016).

The statistical analysis was completed for study 2. The numbers of SSR alleles and polymorphism information content (PIC) were calculated for each locus over all individuals. The deviation from Hardy-Weinberg Proportions (HWP) was assessed for each individual occurrence using the χ^2 -test. The ALLELE procedure of SAS (version 9.3) was used for all calculations. The factorial analysis was conducted with the DARwin software (Perrier and Jacquemound-Collet 2006) to illustrate the variation patterns.

DifferInt was used for statistical analysis of the genetic data. This computer programme is applicable to a set of co-dominant marker data without null alleles. The measure is free of assumptions such as the existence of HWP in panmictic populations. Null alleles can be included in the analysis, but then results must be interpreted as phenotypic differences (Gillet 2013b). Null alleles for microsatellites are caused by a different genetic phenomenon than genetic polymorphism, in that mutations in the flanking regions of microsatellites prevent the primer from annealing to template DNA during the PCR-amplification of the microsatellite locus. For this reason, all individuals having a homozygous null allele at any of the loci need to be removed from the data set. The smaller data set can then be used to calculate the pairwise genetic distance Δ between occurrences and the complementary compositional differentiation Δ_{SD} . The genetic distances were further used to construct a UPGMA tree. To this end, the matrix of pairwise genetic distances was loaded into DARwin.

A detailed discussion of the statistical procedures is beyond the scope of this report. The applied methods as well as the results of study 2 have been described in the paper "Genetic diversity of *Patellifolia patellaris* from the Iberian Peninsula, a crop wild relative of cultivated beets" (Frese et al. [2017], accepted for publication in Euphytica). The chapter "Results", subchapter "Genetic diversity" starts with the results on the completed study 2 (*P. patellaris*), continues with study 4 (*P. patellaris*), and ends with study 1 (*P. procumbens, P. webbiana*).

Cytological analysis

Large-scale sampling of over 40 natural populations and 588 individuals of P. patellaris, P. procumbens and P. webbiana was performed across south-eastern Spain, Tenerife (Canary Islands), mainland Portugal and the archipelagos of Madeira and Cape Verde as described in the chapter "Sampling". Fresh leaves and/or seeds were collected to analyse genome size and DNAploidy level using flow cytometry following Galbraith et al. (1983) procedure for nuclear isolation. Nuclear suspensions were obtained by chopping with a razor blade fresh leaf tissue or one seed of Patellifolia and fresh leaf tissue of an internal reference standard over a Petri dish containing 1 ml of WPB buffer (Loureiro et al. 2007). The nuclear suspension was then filtered and 50 µg/ml of propidium iodide and 50 µg/ml of RNAse were added to sample tubes to stain the DNA and avoid staining of double stranded RNA, respectively. Samples were analysed in a Partec CyFlow Space flow cytometer (Partec GmbH., Görlitz, Germany) equipped with a 532 nm green solid-state laser, operating at 30 mW. Results were acquired using Partec FloMax software v2.4d (Partec GmbH, Münster, Germany) in the form of four graphics: fluorescence pulse integral in linear scale (FL); forward light scatter (FS) vs. side light scatter (SS), both in logarithmic (log) scale; FL vs. time; and FL vs. SS in log scale. To analyse only intact nuclei, the FL histogram was gated using a polygonal region defined in the FL vs. SS cytogram. At least 13000 particles were analysed per peak. Only CV values of Patellifolia peaks below 5% were accepted otherwise samples were repeated. The holoploid genome size in mass units (2C in pg; sensu Greilhuber et al. 2005) was assessed using the formula: Patellifolia spp. 2C nuclear DNA content (pq) = (Patellifolia G0/G1 peak mean / reference standard G0/G1 peak mean) * genome size of the reference standard. DNA ploidy levels were inferred for all the individual plants using the chromosome counts available in the literature and the comparison among the results obtained.

Final Activity Report

RESULTS

Taxonomic standards

The key to the species published by Bramwell and Bramwell (1984) and drawings published by Vilmorin (1923) were used to categorize the samples during the field work. Bramwell and Bramwell (1984) separate the species into an annual species with cordate leaf basis and usually single fruits, *P. patellaris*, and two perennial species (*P. procumbens*, *P. webbiana*) having a hastate or saggitate leave shape basis and 1 to 3-flowered cymes. If the leaves are more ovate or deltoid the species is called *P. procumbens*, and if the leaves are more or less linear, the species is called *P. webbiana*. Bramwell and Bramwell (1984) described *P. procumbens* as a very variable species. The drawing Pl. IV published in Vilmorin (1923) (Figure 2) depicts what the GeDiPa team considered a typical *P. procumbens*.




Figure 2. P. procumbens (syn. Beta procumbens) (Vilmorin 1923).

During sampling of the research material, two distinct morphological types within *P. patellaris*, i.e. slender plants with large thin leaves (Figure 1c) and plants with smaller and succulent leaves (Figure 3) were observed. These types resemble plants depicted by Vilmorin (1923) on drawings labelled Pl. I and III, respectively. The newly discovered population FM-1 (Annex 1c) shows more lanceolate leaves which is quite unusual for a *P. patellaris* and a new variant.

Final Activity Report



Figure 3. A succulent type of *P. patellaris* observed at Punta del Hidalgo, Tenerife. © L. Frese, JKI.

Vilmorin (1923) also reported on distinct fruit shapes at maturity. It seems that traits like keels on the fruit basis (*P. webbiana*) or the type of perianth segment at maturity (oppressed on pericarp cap, *P. patellaris*) or erect ("*Beta campanulata*") can also serve for the development of a key to the species.

Standard accessions for different purposes were defined, including the BETA 534 (BGRC 57667), Almeria, Carboneras, 5 km N of Playa del Algarrobico (Spain) which is the international molecular standard named *P. patellaris*, and BETA 951 (BGRC 35335) named *P. procumbens* of which the collecting site is unknown. BETA 951 was used for the sequencing of the *P. procumbens* genome and thus was considered a reference standard. Accession NC064146 held by ESP003 and collected at the location "Confital/Isleta" according to EURISCO can perhaps be used as standard for *P. webbiana*. Alternatively, an accession collected on Gran Canaria, La Isleta in future would be the best taxonomic standard for *P. webbiana*.

The accessions can be considered cornerstones helping the development of a reliable taxonomic key to the species of the genus *Patellifolia*. To this end the variation of taxonomically significant traits has to be measured under standardized growing conditions. Such work was beyond the capacities of the GeDiPa project.

Gap analysis and collection to close gaps

The *Patellifolia* species occur in Portugal, Spain, Cape Verde, Morocco, Algeria and Italy. The distribution area was divided in 26 geographic subunits, including eco-geographic zones, province, island or even islets (Annex 1). We assumed that occurrences within these subunits are spatially isolated and thus represent a specific fraction of intraspecific diversity. While *P. patellaris* can potentially be found in the 26 geographic regions, there are good reasons to assume that *P. procumbens* and *P. webbiana* can only be found in 15 and 1 of these geographic units, respectively (Annex 1).

Breeding researchers need a set of well described and readily available accessions. A *Patellifolia* AEGIS collection should therefore be composed by one seed accession from each of the 26, 15 and 1 targeted geographic units of *P. patellifolia*, *P. procumbens* and *P. webbiana*, respectively. Therefore,

Final Activity Report

for each geographic subunit, accessions with passport data recorded according to the FAO/Bioversity Multi-Crop Passport Descriptors (MCPDs) (Alercia et al. 2012) were identified in genebank information systems and selected as MAA candidates, resulting in 7 MAA candidates for *P. procumbens* and 14 candidates for *P. patellaris*. The set of AEGIS accessions can be completed by accessions held by the United States Department of Agriculture, Agricultural Research Service, National Plant Germplasm System (USDA-ARS-NPGS).

Annex 2 (page 20) lists MAA candidates and describes action to be undertaken before accessions can be nominated by the holding genebanks. Accession B0591 (holder genebank GBR003 [School of Biological Sciences, The University of Birmingham, UK])¹ was regenerated by the JKI in 2015. Accession numbers BETA 882, BETA 862, BETA 622, BETA 928, and BETA 534 (holder genebank DEU146 [Genebank, Leibniz Institute of Plant Genetics and Crop Plant Research]) also belong to the set of 14 MAA candidates of *P. patellaris*. The latter five have been nominated as Multilateral System (MLS) accessions and are safety-duplicated at Spitzbergen (holder NOR051 [Svalbard Global Seed Vault, Norway]). In conclusion, out of 42 accessions needed for building a representative AEGIS *Patellifolia* collection, 22 accessions are stored in genebanks or have been collected recently and would in principle be eligible.

The International Treaty calls for the implementation of complementary conservation actions. Information on recommended genetic reserve sites for *Beta* and *Patellifolia* is available at: <u>www.agrobiodiversidad.org/aegro</u>. *Ex situ* and *in situ* conservation actions can be organized for accession ISOP (holder PRT102 [Banco de Germoplasma ISOPlexis – Universidade da Madeira, Portugal]). The sample was collected within the Parque Natural da Madeira – Ponta de São Lourenço (Portugal), PTMAD0003. The establishment of a genetic reserve site for *Beta patula* Aiton is being planned by the responsible authorities (Pinheiro de Carvalho et al. 2012), which would also cover the site of *P. procumbens*. A genetic reserve site for *P. webbiana* within the protected Area Marítima de La Isleta (Spain), ES7010016, was also proposed. Accession B0614 (*P. procumbens*) and B0597 (*P. patellaris*), holder GBR003, were once collected near Punta del Hildalgo, Tenerife (Spain). This site is located just outside the protected area ES0000109 (Anaga, Bird Directive). The site would be very valuable for the *in situ* conservation of wild beet genetic diversity. *Beta macrocarpa* Guss., *P. patellaris* and *P. procumbens* all occur in the area. The latter two species seem to cross and form a hybrid swarm as indicated by the high morphological diversity (see composite photo of the cover page) and the occurrence of di-, tri- and tetraploid plants.

Sampling

New populations were found in southeast Spain, Portugal and Cape Verde. Annex 3 (page 21) provides an overview of the material sampled in 2008 and in 2015. Not all of the populations visited where as rich in number of individuals as expected, so not all the populations have the same size of individuals available for analysis.

Development of SSR markers

Twenty-five SSRs proved to be polymorphic in the three species except for marker *JKIPat16* which is specific for *P. webbiana*. The number of alleles varies between the three *Patellifolia* species. Altogether, the 25 polymorphic SSR loci bear 87, 187, and 227 alleles in *P. patellaris, P. procumbens*, and *P. webbiana*, respectively. The number of alleles per locus within a species ranges from 1 to 8 (*P. patellaris*), 2 to 15 (*P. procumbens*) to 4 to 15 (*P. webbiana*). With these new 25 markers, the populations of the genus *Patellifolia* stored in genebanks will be characterized. The 25 primers were resequenced and the data have successfully been submitted to GenBank. More information on this new set of genetic markers has been published in the primer note "Functional SSR markers for the genus *Patellifolia* (Chenopodiaceae)" (Nachtigall et al. 2016).

¹ Institute codes of holding genebanks according to <u>FAO WIEWS</u>

Final Activity Report

Diversity analysis

Genetic diversity

• Study 2 (P. patellaris from the Iberian Peninsula)

A total of 271 individuals was analysed using 24 microsatellite markers. The factorial analysis separated the material into two occurrences from Portugal (FM, PS), two occurrences sampled east of Gibraltar (PCA, BAL) and six occurrences (CGO, STE, CNE, AZO, MOR, COL) from the eastern Spanish coast (see Table 1). The factorial analysis (Figure 4) as well as the genetic distance and differentiation analysis indicate that the two occurrences from Portugal are clearly genetically different from the Spanish group of occurrences (Frese et al. [2017], accepted for publication in Euphytica). Both occurrences have low population sizes and are therefore highly endangered. *In situ* conservation actions are urgently required for both occurrences.

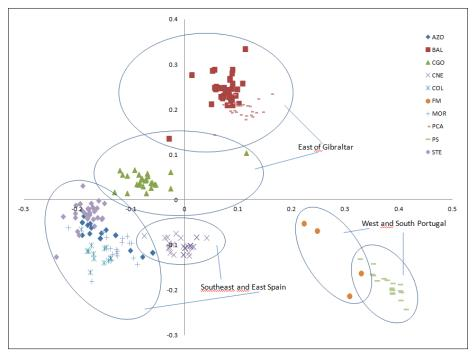


Figure 4. Factorial analysis for Study 2 (P. patellaris from the Iberian Peninsula).

Legend: codes used for population identifiers

Logona. obabb at			
AZO	AZO2403151630	FM	FM-1
BAL	BAL2104150900	MOR	MOR0903151000
CGO	CGO3103151000	PCA	PCA3003151000
CNE	CNE2303151030	PS	PS-1
COL	COL2005151000	STE	STE2104151800

Final Activity Report

Based on the analysis, additional candidates for the network of MAWPs can be chosen from the PCA-BAL and CGO-STE-CNE-AZO-MOR-COL clusters. If the capacities for the establishment and management of a genetic reserves' network are limited, BAL and MOR, respectively, should be the first choice. The establishment of genetic reserves for few selected MAWPs should not be misunderstood as a license to negligent conservation actions for other occurrences in the distribution area. The total number of individuals existing at the sites of PCA, CGO, AZO, MOR and COL is less than 40. All of these occurrences seem to be threatened and should at least be monitored to prevent accidental loss (Frese et al. 2017, accepted).

Further investigations are needed to organize better informed conservation actions for *P. patellaris*, namely to study genetic relationships between occurrences distributed on the Canary Islands, Madeira and Cape Verde Islands. To this end the data set of study 4 will be used.

• Study 4 (P. patellaris from the Canary Islands, Madeira, and Cape Verde)

The preliminary results of a factorial analysis of the data set (310 individual plants x 24 markers) are presented in Figure 5. The distribution pattern of individuals in the scatter plot coincides well with the geographic origin of the sampled occurrences. The material from Tenerife and La Gomera form a swarm, the samples from El Hierro form a separate cloud and the individuals from Madeira and Cape Verde group together.

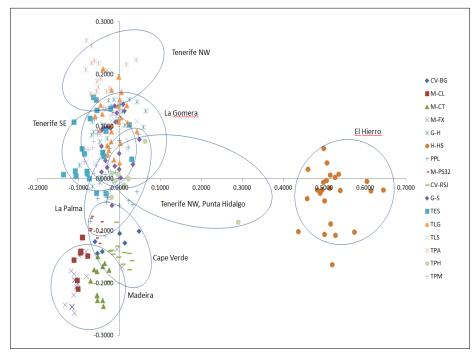


Figure 5. Factorial analysis for Study 4 (P. patellaris from the Canary Islands, Madeira, and Cape Verde).

Legend: co	des used for population identifiers	3

CV-BG	CV.SV.BG-1	CV-RSJ	CV.SV.RSJ-1
M-CL	CLM0707151601	G-S	S
M-CT	CTM0707151415	TES	TES
M-FX	FXM0707151719	TLG	TLG
G-H	Н	TLS	TLS
H-HS	HS	TPA	TPA
PPL	PPL	TPH	TPH0604151200
M-PS32	PSM2704151936	TPM	TPM

Final Activity Report

The Cape Verde archipelago was uninhabited until Portuguese explorers discovered and colonized the islands. There must have been shipping traffic between Madeira and the Cape Verde since the 16th century (Vieira 1996) and thus a chance for *P. patellaris* to migrate from Madeira to Cape Verde or vice versa. This is a working hypothesis that deserves further investigations.

• Study 1 (P. procumbens from Tenerife and P. webbiana from Gran Canaria)

Figure 6 displays the preliminary results of the factorial analysis. In total 172 plants were analysed using 22 SSR markers. Again, the patterns coincide well with the geographic origin of the sampled occurrences. The dots located in the left part of the figure represent *P. webbiana* individuals collected on Gran Canaria at La Isleta. The dots in the right part of the scatter plot all represent *P. procumbens*. All plants from three sites of the northern coastline of Tenerife form a swarm (TAL, TBA, TPS), although TPH, also located on the northern coastline, forms a separate group. The north-eastern occurrence is located between those groups and the south-western TPC occurrence.

P. procumbens as well as the few *P. patellaris* plants sampled at the site Punta del Hidalgo (TPH) are located in the centre of the scattergrams. At this site, both species grow sympatrically and the morphological variation within "*P. procumbens*-plants" is high. It seems that this site is of particular scientific interest as it can be a site where interspecific hybrids occur and genetic variation is generated. This is a working hypothesis that needs to be verified or discharged in future.

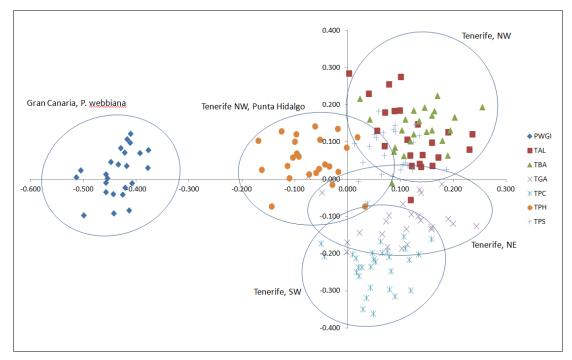


Figure 6. Factorial analysis for Study 1 (P. procumbens from Tenerife and P. webbiana from Gran Canaria).

Legend: co	des used for population identifiers		
PŴGI	graisl1	TPC	TPC
TAL	TAL	TPH	TPH0604151144
TBA	TBA	TPS	TPS
TGA	TGA		

Final Activity Report

Cytological diversity

Overall, *P. patellaris* was mainly tetraploid, while *P. procumbens* and *P. webbiana* were diploid. However, the cytogenetic diversity in certain regions and taxa was higher than expected: *P. patellaris* was ploidy variable with diploids being found in southeastern Spain and mainland Portugal; and, in Tenerife, *P. patellaris* and *P. procumbens* co-occur and seem to cross and form a hybrid swarm supported by the occurrence of diploid, triploid and tetraploid plants and by the high morphological diversity. The plant group sampled at Punta del Hidalgo in the north-western part of Tenerife presumably is such a hybrid swarm. It stands out from the others with respect to morphological variation, as illustrated by the photos on the report's cover page. In addition, diploid, triploid and tetraploid plants were detected on this site.

The results indicate that cryptic diversity and interspecific hybridization generates novel genetic variation within the genus, which is positive for the species survival and from the plant breeder's user perspective. The possible presence of cryptic diversity may also explain why the delineation of the three species is a challenge to collectors.

RECOMMENDATIONS

- 1. Information on the extent of morphological variation within the individual species is a condition for the development of a key to the species that works in the field. We recommend the measurement of taxonomically relevant traits within a set of accessions representing the distribution area of the genus and the statistical analysis of the data set.
- 2. For the time being, BETA 951 (BGRC 35335) can be used as taxonomic standard for *P. procumbens,* NC064146 for *P. webbiana* and BETA 534 (BGRC 57667) for *P. patellaris.* The standards should be used by genebank curators to categorize accessions, and when the taxonomic problems will be solved, to classify the accessions.
- 3. Genebank curators should focus seed multiplication efforts on those accessions that were identified as MAAs. The genebank at Madrid could rejuvenate accession NC064146 or initiate the recollection at La Isleta. Accessions held by the Spanish and Portuguese genebanks need to be nominated as MLS first.
- 4. All MAA-suggested accessions should be included in EURISCO (as a pre-requisite to enter AEGIS).
- 5. All *Patellifolia* accessions shown in Annex 1 that were already included in the MLS should be included in AEGIS.
- 6. There is a clear need for closing geographic gaps in *ex situ* holdings and a need for the establishment of genetic reserves for *Patellifolia* species.
- 7. A set of 25 polymorphic genetic markers is available and can be used to study different aspects of genetic diversity in *Patellifolia*. Observations made in the field and during reproduction of genebank accessions conserved since decades indicate that, in particular, *P. procumbens* populations growing in the natural habitat are much more diverse than accessions kept in genebanks. It can be assumed that the seed regeneration procedures of the hard-seeded species caused genetic diversity kept in genebanks with the amount of genetic diversity available in a number of geographically distinct sites of *P. procumbens* and *P. patellaris* would show how much of the diversity was captured in the past by collectors and is currently being conserved *ex situ*. Such investigation would contribute to the quality of managing genetic diversity of *Patellifolia*.

Final Activity Report

- 8. A significant number of *Patellifolia* accessions are being conserved by the USDA-ARS-NPGS and other partners outside Europe. We suggest therefore setting up a joint EU/USA project dealing with aspects outlined in recommendation 7.
- 9. The thorough analysis of genetic and cytological diversity will take more time and the results will be published later. Nevertheless, the results of the genetic and cytological analysis presented in the report justify the following preliminary recommendations for the selection of MAWPs and MAAs in the distribution area. The designation of a genetic reserve will depend to a large extent on the interest in the species and the capacities of local nature conservation agencies. After all, it will be the task of local conservation agencies to care for a certain degree of disturbance of the site which *Patellifolia* species need to grow and propagate. Therefore, we do not usually suggest a very narrow and specific location, but rather a larger part of the distribution area harbouring, to our current knowledge, a discernible fraction of genetic diversity of the given species. In most cases an area is listed instead of a specific population (see also Annex 1, columns "Proposed Genetic Reserve"). Within the following areas of distribution of the three species, genetic reserves should be designated and managed and a backup sample conserved in genebanks:

P. procumbens

9a. Madeira

The Parque Natural da Madeira - Ponta de São Lourenço - PTMAD0003 is already foreseen as a genetic reserve site for *Beta patula* (Pinheiro de Carvalho et al. 2012). The genetic reserve can be planned as a multi-species site and genetic reserve for *Patellifolia* as well.

9b. Tenerife

Plant groups sampled in the north-eastern, north-western and south-western areas can be distinguished. In the north-western part, *P. procumbens* also occurs in the protected area named Anaga (Bird Directive) ES0000109. The most interesting site and plant group is located just outside a protected area. Particular efforts should be undertaken to establish a genetic reserve at Punta del Hidalgo. This site should be proposed as Site of Community Importance (SCI) to establish a legal basis for a genetic reserve.

P. webbiana

9c. Gran Canaria

We propose the designation of a genetic reserve within the Area Marítima de La Isleta - ES7010016. It is the only confirmed distribution area of the species.

P. patellaris

9d. Mainland Spain

At least two genetic reserves should be established, one east of Gibraltar and one on the eastern coast of Spain. The final choice will depend on the interest and capacity of nature conservation agencies of the provinces Almería, Málaga, Murcia, and Alicante.

9e. Mainland Portugal

The species is very rare in mainland Portugal and the occurrences are clearly different from those distributed in the Spanish part of the Iberian Peninsula. The establishment of genetic reserves for both occurrences is suggested.

9f. Madeira and adjacent islets and Cape Verde

The results of the factorial analysis suggest that all analysed individuals belong to the same group. The maintenance of genetic diversity of *P. patellaris* contained in this group within the suggested multi-species genetic reserve within Parque Natural da Madeira - Ponta de São Lourenço - PTMAD0003 would be a pragmatic solution.

9g. Canary Islands

The genetic diversity of the species can be maintained by designating genetic reserves in the north-western (including Punta del Hidalgo) and south-eastern part of Tenerife, a suitable

Final Activity Report

P. patellaris site in La Gomera, a site on La Palma and on El Hierro. Recommendations for *P. patellaris* known to occur on Lanzarote and Fuerteventura cannot be given due to lack of research material.

FINAL CONCLUSIONS

All products of the GeDiPa activity listed in Annex A of the letter of agreement signed by JKI and ECPGR have been delivered. A set of taxonomic standard accessions for *P. procumbens*. P. webbiana and P. patellaris has been proposed (product 2). A primer note was published, i.e. a report on the development of a set of polymorphic SSR markers for Patellifolia delivered (product 3). This report includes a description of the geographic patterns of genetic diversity of Patellifolia species. In 2017 a poster on the results of the cytological studies was presented. Product 4 encompasses this report as well as the above-mentioned paper accepted for publication in Euphytica and the poster presentation. Suggestions for further research activities can be found in the report. In addition, a large part of the sampled and desiccated leaf material has been handed over to a USDA/ARS research partner who intends to analyse the material with the restriction site associated DNA (RAD) method. It delivers high resolution population genomic data and has found application in wild species population studies. Moreover, partners of the GeDiPa project participated in the preparation of an Innovative Training Networks (ITN) project proposal (Marie Skłodowska-Curie actions, call: H2020-MSCA-ITN-2017). The proposal includes an early-stage researcher (ESR) project aiming at the investigation, conservation and use of Patellifolia genetic resources (product 1).

BIBLIOGRAPHY

- Alercia A, Diulgheroff S, Mackay M. 2012. FAO/Bioversity Multi-Crop Passport Descriptors (MCPD V.2). Food and Agriculture Organization of the United Nations (FAO), Rome (Italy); Bioversity International, Rome (Italy).
- Amos W, Hoffman JI, Frodsham A, Zhang L, Best S, Hill AVS. 2007. Automated binning of microsatellite alleles: problems and solutions. Molecular Ecology Notes 7:10–14. doi: 10.1111/j.1471-8286.2006.01560.x.
- Enders M. 2010. Entwicklung und Anwendung molekularer und informatorischer Werkzeuge zum genetischen Monitoring bei Wildrüben. Diplomarbeit im Fach Bioinformatik. Martin-Luther-Universität Halle-Wittenberg Naturwissenschaftliche Fakultät III, Institut für Informatik, Halle, Germany.
- Frese L, Bülow L, Nachtigall M, Rubio Teso ML, Duarte MC, Rey E, Iriondo JM. 2017. Genetic diversity of *Patellifolia patellaris* from the Iberian Peninsula, a crop wild relative of cultivated beets *(accepted for publication in Euphytica).*
- Galbraith DW, Harkins KR, Maddox JM, Ayres NM, Sharma DP, Firoozabady E. 1983. Rapid flow cytometric analysis of the cell cycle in intact plant tissues. Science 220:1049-1051.
- Greilhuber J, Dolezel J, Lysak MA, Bennett MD. 2005. The origin, evolution and proposed stabilization of the terms "genome size' and 'C-value' to describe nuclear DNA contents. Annals of Botany 95:255-260.
- Gillet EM. 2013. DifferInt Compositional differentiation among populations at three levels of genetic integration. User Manual. http://www.uni-goettingen.de/forstgenetik/differint. Accessed 17 November 2016.
- Kofler R, Schlötterer C, Lelley T. 2007. SciRoKo: a new tool for whole genome microsatellite search and investigation. Bioinformatics 23:1683-1685.
- Loureiro J, Rodriguez E, Dolezel J, Santos C. 2007. Two new nuclear isolation buffers for plant DNA flow cytometry: A test with 37 species. Annals of Botany 100:875-888.
- Maxted N, Avagyan A, Frese L, Iriondo JM, Magos Brehm J, Singer A, Kell SP. 2015. ECPGR Concept for *in situ* conservation of crop wild relatives in Europe. Wild Species Conservation in Genetic Reserves Working Group, European Cooperative Programme for Plant Genetic Resources, Rome, Italy.
- Nachtigall M, Bülow L, Schubert J, Frese L. 2016. Development of SSR Markers for the Genus *Patellifolia* (Chenopodiaceae). Applications in Plant Sciences 4(8):1600040. 2016.
- Perrier X, Jacquemound-Collet JP. 2006. DARwin software http://darwin.cirad.fr/darwin. Accessed 10 October 2010.

Final Activity Report

Pinheiro de Carvalho MAA, Nóbrega H, Freitas G, Fontinha S, Frese L. 2012. Towards the establishment of a genetic reserve for *Beta patula* Aiton. In: Maxted N. et al. (eds). Agrobiodiversity Conservation: Securing the Diversity of Crop Wild Relatives and Landraces. CAB International, Wallingford, UK. pp. 36-44.

Scott AJ, BV Ford-Lloyd Williams JT. 1977. Patellifolia, nomen novum (Chenopodiaceae). Taxon 26:284.

- Thulin M, Rydberg A, Thiede J. 2010. Identity of *Tetragonia pentandra* and taxonomy and distribution of *Patellifolia* (Chenopodiaceae). Willdenowia 40:5-11.
- Vieira A. 1996. Slavery in Madeira in the XV and XVII centuries: the balance. <u>http://www.madeira-edu.pt/Portals/31/CEHA/bdigital/hm-esc-2en.pdf</u> (last visited on June 14, 2017), 20 pages.
- Vilmorin MJL de. 1923. L'hérédité chez la betterave cultivée. Thèse de Doctorat, soutenue le 11 juin 1923 devant la Faculté des Sciences de Paris. Gauthier-Villars et Cie, Paris. 153 pp.
- Wagner H, Gimbel E-M, Wricke G. 1989. Are *Beta procumbens* Chr. Sm. and *B. webbiana* Moq. different species? Plant Breeding 102:17-21.

ACKNOWLEDGEMENTS

The authors thank A. Minoche, J. Dohm and H. Himmelbauer for providing access to the unpublished genome assembly Papro-1.0 from *Patellifolia procumbens* as well as L. Maggioni for providing information on a recent finding of *Patellifolia* on the island of Linosa. We are very grateful to Elinor Lipman for carefully checking and editing the report.

Final Activity Report

ANNEXES

Annex 1. Gap analysis and recommendation of MAAs	17
1a. P. procumbens	17
1b. P. webbiana	18
1c. P. patellaris	19
Annex 2. List of MAA candidates	
Annex 3. Overview on collected leaf and seed samples	21

Final Activity Report

Annex 1. Gap analysis and recommendation of MAAs

Aim: One accession per species per known distribution area Rationale: Breeding researchers do not need many accessions, but a well described set of accessions. The AEGIS *Patellifolia* holding should facilitate access to a set of accessions that represents all known distribution areas (islands / provinces) of the species. Selection criteria for accession numbers: Passport data with description of collecting site

1a. P. procumbens

Country	Location		procumbens	Accession	Holder	Multi- lateral System	Dupli- cation Site	Proposed Genetic Reserve
		Madeira, main island	?					
Portugal	Madeira	Ilheu do Desembarcadouro	x	ISOP 1510	PRT102			Parque Natural da Madeira - Ponta de São Lourenço - PTMAD0003
(PRT)		Ilheu Chao	х					
. ,		Ilheu Farol	х					
		Porto Santo	х	ISOP 1902	PRT102			
		Salvage Islands	Х					
	PRT Mainland	Setúbal						
	PRT Mainland	Faro						
Cape Verde Republic (CPV)	Cape Verde	São Vicente						
		El Hierro	х					
		Fuerteventura	?	B0594	GBR003			
		Gran Canaria	х	B0554	GBR003			
	Canary Islands	La Gomera	х	B0628	GBR003			
		Lanzarote	?					
		La Palma	х	B0618	GBR003			
Spain (ESP)		Tenerife	x	B0614	GBR003			Anaga (Bird Directive) ES0000109 North-eastern area North-western area South-western area
		Almería						
	FORM	Málaga						
	ESP Mainland	Murcía						
		Alicante						
		Zone E						
Morocco		Zone C						
(MAR)		Zone D (Aglou)						
		Zone D (Agadir)						
Algeria (DZA)		Ahaggar	?					
,		Tassili des Ajjer	?					
Italy (ITA)		Linosa ¹⁾	х					
Lybia (LBY)			?					
Yemen (YEM)		Sokotra	?					
Somalia (SOM)			?					
	Number of geo-graphic subunits with Patellifolia		19					

= species does likely not occur in the subunit

? = the authors are not sure if the species occur in the subunit

P. procumbens has been recently documented in Linosa : <u>http://www.actaplantarum.org/flora/flora_info.php?id=1187</u>. A series of detailed photos not only illustrates the discovery but also the taxonomic problem addressed in the introductory chapter. The plant resembles a succulent type of *P. patellaris*. The leaf basis of the photographed plants has a unique form never reported before.

Final Activity Report

1b. P. webbiana

Country	Location		webbiana	Accession	Holder	Multi- lateral System	Dupli- cation Site	Proposed Genetic Reserve
		Madeira, main island						
		Ilheu do						
		Desembarcadouro					cation Genetic	
	Madeira	Ilheu Chao					1	
Portugal		Ilheu Farol					1	
(PRT)		Porto Santo					1	
		Salvage Islands					1	
		Setúbal						
	PRT Mainland	Faro						
Cape Verde Republic (CPV)	Cape Verde	São Vicente						
		El Hierro						
		Fuerteventura						
	Canary Islands	Gran Canaria			de La Isleta -			
Spain	15101105	La Gomera						
(ESP)		Lanzarote						
(LSF)		La Palma						
		Tenerife	(x)					
	ESP Mainland	Almería						
		Málaga						
		Murcía						
		Alicante						
		Zone E						
Morocco		Zone C						
(MAR)		Zone D (Aglou)						
		Zone D (Agadir)						
Algeria (DZA)		Ahaggar						
		Tassili des Ajjer						
Italy (ITA)		Linosa						
Lybia (LBY)								
Yemen		Sokotra						
(YEM)		outotta						
Somalia (SOM)								
	Number of geographic subunits with Patellifolia		1(2)					

= species does likely not occur in the subunit

Final Activity Report

1c. P. patellaris

Country	Location		patellaris	Accession	Holder	Multi- lateral System	Dupli- cation Site	Proposed Genetic Reserve
		Madeira, main island	x	BETA 882	DEU146	У	NOR051	
Portugal	Madeira	llheu do Desembarcadouro	?					Parque Natural da Madeira – Ponta de São Lourenço – PTMAD0003
(PRT)		Ilheu Chao	?					
		Ilheu Farol	?					
		Porto Santo	х	ISOP2834	PRT102			
		Salvage Islands	х					
	PRT	Setúbal	х	FM-1	PRT001			Fojo dos Morcegos
	Mainland	Faro	х	PS-1	PRT001			Ponta de Sagres
Cape Verde Republic (CPV)	Cape Verde	São Vicente	x	CV.SV.RSJ-1 or CV.SV.BG-1 (*)	Genebank, Braga			
		El Hierro	x					El Hierro area
		Fuerteventura	x	B0591	GBR003		1	
		Gran Canaria	х	BETA 862	DEU146	V	NOR051	
		La Gomera	х	BETA 622	DEU146	y	NOR051	La Gomera area
	Canary Islands	Lanzarote	х	BETA 928	DEU146	v	NOR051	
		La Palma	х	B0617	GBR003			La Palma area
Spain (ESP)		Tenerife	x	B0597	GBR003			Anaga (Bird Directive) ES0000109 North-western area South-eastern area
		Almería	х	BETA 534	DEU146	y	NOR051	Almería area
	ESP Mainland	Málaga	х	ESP/2015/JM I&LdH-2	ESP004			Málaga area
		Murcía	x	ESP/2015/M LRT&PS-1	ESP004			Murcía area
		Alicante	x	ESP/2015/PF G&EL-1	ESP004			Alicante area
		Zone E	х					
Morocco		Zone C	х					
(MAR)		Zone D (Aglou)	х	W6 44512	USA008			
		Zone D (Agadir)	х					
Algeria (DZA)		Ahaggar	x					
		Tassili des Ajjer	х					
Italy (ITA)		Linosa	?					
Lybia			х					
Yemen (YEM)		Sokotra	х					
Somalia (SOM)			x					
	Number of geographic subunits with Patellifolia		30					

? = the authors are not sure if species occur in the subunit

y = yes (declared by the holding country as part of the Multilateral system)

(*) (CV.SV.RSJ-1) and (CV.SV.BG-1): both accessions have been collected on Cape Verde. The legal status of the accessions still needs to be clarified.

Species	Accession number	Population ID	Holder	Action to be taken	Number of candidates
P. procumbens	ISOP 1510		PRT102	Check seed quality and quantity, add to MLS/AEGIS	
	ISOP 1902		PRT102	Check seed quality and quantity, add to MLS/AEGIS	
	B0594		GBR003	Check seed quality and quantity, add to EURISCO and MLS/AEGIS	
	B0554		GBR003	Check seed quality and quantity, add to EURISCO and MLS/AEGIS	
	B0628		GBR003	Check seed quality and quantity, add to EURISCO and MLS/AEGIS	
	B0618		GBR003	Check seed quality and quantity, add to EURISCO and MLS/AEGIS	
	B0614		GBR003	Check seed quality and quantity, add to EURISCO and to MLS/AEGIS	
					7
P. patellaris	BETA 882		DEU146	Add to MLS/AEGIS	
	ISOP2834		PRT102	Check seed quality and quantity, add to MLS/AEGIS	
		(FM-1)	PRT001	Seed multiplication, then add to MLS/AEGIS	
		(PS-1)	PRT001	Seed multiplication, then add to MLS/AEGIS	
		CV.SV.RSJ-1 or CV.SV.BG-1 (*)	PRT001	Clarify legal status. If available for exchange, add sample to MLS/AEGIS and increase seed sample.	
	B0591		GBR003	Add to MLS/AEGIS	
	BETA 862		DEU146	Add to MLS/AEGIS	
	BETA 622		DEU146	Add to MLS/AEGIS	
	BETA 928 B0617		DEU146 GBR003	Add to MLS/AEGIS Check seed quality and quantity,	
	B0597		GBR003	add to MLS/AEGIS Check seed quality and quantity,	
	BETA 534		DEU146	add to MLS/AEGIS Add to MLS/AEGIS	
	DE IA 334	ESP/2015/JMI&LdH-2	ESP004	Check seed quality and quantity, add to MLS/AEGIS	
		ESP/2015/MLRT&PS-1	ESP004	Check seed quality and quantity, add to MLS/AEGIS	
		ESP/2015/PFG&EL-1	ESP004	Check seed quality and quantity, add to MLS/AEGIS	
					14

Annex 2. List of MAA candidates

(*) (CV.SV.RSJ-1) and (CV.SV.BG-1): both accessions have been collected on Cape Verde. The legal status of the accessions still needs to be clarified.

Final Activity Report

Annex 3. Overview on collected leaf and seed samples

Population identifier	Legend in Figures 4 to 6	Code of country of origin	Site location	Species	Number of individual leaf samples	Seed sample
CV.SV.RSJ-1	CV-RSJ	CPV	Cape Verde, São Vicente Island	patellaris	14	Yes
CV.SV.BG-1	CV-BG	CPV	Cape Verde, São Vicente Island	patellaris	6	No
PS-1	PS	PRT	Faro	patellaris	28	Yes
FM-1	FM	PRT	Setúbal	patellaris	4	Yes
PSM2704151447		PRT	Madeira	patellaris	2	Yes
PSM2704151525		PRT	Madeira	procumbens	-	Yes
PSM2704151633		PRT	Madeira	patellaris	-	Yes
PSM2704151128		PRT	Madeira	patellaris	-	Yes
PSM2704151706		PRT	Madeira	patellaris	-	Yes
PSM2704150948		PRT	Madeira	patellaris	-	Yes
PSM2704151044		PRT	Madeira	procumbens	-	Yes
PSM2704151848		PRT	Madeira	patellaris	-	Yes
PSM2704151936	M-PS32	PRT	Madeira	patellaris	17	Yes
FXM0707151719	M-FX	PRT	Madeira	patellaris	23	Yes
CLM0707151601	M-CL	PRT	Madeira	patellaris	17	Yes
CTM0707151415	M-CT	PRT	Madeira	patellaris	15	Yes
MOR0903151000	MOR	ESP	Alicante	patellaris	20	No
CNE2303151030	CNE	ESP	Murcia	patellaris	40	No
AZO2403151630	AZO	ESP	Murcia	patellaris	25	No
PCA3003151000	PCA	ESP	Málaga	patellaris	28	Yes
CGO3103151000	CGO	ESP	Málaga	patellaris	35	No
BAL2104150900	BAL	ESP	Almería	patellaris	40	Yes
STE2104151800	STE	ESP	Almería	patellaris	40	Yes
COL2005151000	COL	ESP	Alicante	patellaris	13	No
HS	H-HS	ESP	El Hierro	patellaris	46	No
S	G-S	ESP	La Gomera	patellaris	42	No
Н	G-H	ESP	La Gomera	patellaris	42	No
PPL	PPL	ESP	La Palma	patellaris	26	No
TLG	TLG	ESP	Tenerife	patellaris	25	No
TPM	TPM	ESP	Tenerife	patellaris	22	No
TES	TES	ESP	Tenerife	patellaris	22	No
TPA	TPA	ESP	Tenerife	patellaris	25	No
TLS	TLS	ESP	Tenerife	patellaris	25	No
TAL	TAL	ESP	Tenerife	procumbens	23	No
ТВА	ТВА	ESP	Tenerife	procumbens	25	No
TPS	TPS	ESP	Tenerife	procumbens	22	No
TPC	TPC	ESP	Tenerife	procumbens	30	No
TGA	TGA	ESP	Tenerife	procumbens	25	No
TPH0604151144	TPH	ESP	Tenerife	procumbens	25	No
TPH0604151200	ТРН	ESP	Tenerife	patellaris	8	No
TJ0604151815		ESP	Tenerife	patellaris	6	No
TB0604051905		ESP	Tenerife	procumbens	7	No
graisl1	PWGI	ESP	Gran Canaria	webbiana	24	No